

PURSUING A REVIVAL IN GOLD

Beartrack-Arnett Mineral Resource Update

16th May 2022

revival-gold.com

TSX-V: RVG OTCQX: RVLGF

CAUTIONARY NOTES

This document has been prepared by Revival Gold Inc. ("Revival Gold" or, the "Company") for evaluation of the Company by the recipient. The information contained in this presentation is derived from estimates made by the Company, information that has been provided to the Company by other parties, and otherwise publicly available information concerning the Company and does not purport to be all-inclusive or to contain all the information that an investor may desire to have in evaluating whether or not to make an investment in the Company. It is not intended to be relied upon as advice to investors or potential investors and does not take into account the investment objectives, financial situation or needs of any particular investor. No person has been authorized to give any information or make any representations other than those contained in this presentation and, if given and/or made, such information must not be relied upon as advice to fits presentation and, if given and/or made, such information are provided as at the date of this presentation may not be reproduced, further distributed or published in whole or in part by any other person.

The technical and scientific information in this document was reviewed and approved by Steven T. Priesmeyer, C.P.G., VP Exploration, Revival Gold Inc. and John Meyer, P.Eng., VP Exploration & Development, Revival Gold, both Qualified Persons under National Instrument 43-101. Neither the TSX Venture Exchange nor its Regulation Services Provider (as that term is defined in the policies of the TSX Venture Exchange) accepts responsibility for the adequacy or accuracy of this presentation.

Forward Looking Statement

This presentation includes certain "forward-looking statements" which are not comprised of historical facts. Forward-looking statements include estimates and statements that describe the Company's future plans, objectives or goals, including words to the effect that the Company or management expects a stated condition or result to occur. Forward-looking statements may be identified by such terms as "believes", "anticipates", "expects", "estimates", "may", "could", "would", "will", or "plan". Since forward-looking statements are based on assumptions and address future events and conditions, by their very nature they involve inherent risks and uncertainties. Although these statements are based on information currently available to the Company, the Company provides no assurance that actual results will meet management's expectations. Risks, uncertainties, and other factors involved with forward-looking information could cause actual events, results, performance, prospects, and opportunities to differ materially from those expressed or implied by such forward-looking information. Forward looking information in this news release includes, but is not limited to, the Company's objectives, goals or future plans, statements are based on assurance that could cause actual results, results, performance, prospects, and differ materially from such forward-looking information include, but are not limited to failure to identify mineral resources, failure to convert estimated mineral resources to reserves, the inability to complete a feasibility study which recommends a production decision, the preliminary nature of metallurgical test results, delays in obtaining or failures to obtain required governmental, environmental or other project, capital, operating and reclamation costs varying significantly from estimates and the other risks involved in the mineral exploration and supply chains, and those risks set out in the development of projects, capital, operating and reclamation costs varying significantly from estimates and the

Cautionary Note to United States Investors Concerning Estimates of Measured, Indicated and Inferred Resources

This presentation uses the terms "Measured", "Indicated" and "Inferred" Resources. United States investors are advised that while such terms are recognized and required by Canadian regulations, the United States Securities and Exchange Commission does not recognize them. "Inferred Mineral Resources" have a great amount of uncertainty as to their existence, and as to their economic and legal feasibility. It cannot be assumed that all or any part of an Inferred Mineral Resource will ever be upgraded to a higher category. Under Canadian rules, estimates of Inferred Mineral Resources may not form the basis of feasibility or other economic studies. United States investors are cautioned not to assume that all or any part of Measured or Indicated Mineral Resources will ever be converted into Mineral Reserves. United States investors are also cautioned not to assume that all or any part of an Inferred Mineral Resource site or is economically or legally mineable.

Disclaimer to United States Investors

The securities of the Company have not been registered under the United States Securities Act of 1933, as amended (the "U.S. Securities Act"), or any state securities laws and may not be offered or sold within the United States or to U.S. Persons unless registered under the U.S. Securities Act and applicable state securities laws or an exemption from such registration is available.



NOTE: ALL FIGURES IN THIS PRESENTATION ARE IN METRIC UNITS AND IN US\$ UNLESS STATED OTHERWISE.

REVIVAL GOLD INC.

A growth company in gold

- Advancing the **Beartrack-Arnett Gold Project** located in Idaho, USA
- Key project advantages:
 - Jurisdiction Top-10 in the world¹
 - Infrastructure roads, power, gold processing facility
 - Heap leach restart opportunity PFS underway
- Exploration results driving high grade u/g potential
 - Incl. 12 g/t Au over 13.7 m & 8.8 g/t Au over 11.8 m at Joss²
- Impressive new resource released May 2022³





¹ Fraser Institute 2020 Survey of Investment Attractiveness for exploration & mining
 ² See Revival Gold December 2nd, 2021 press release for detailed results.
 ³ See Revival Gold May 16th, 2022 press release for detailed results.

RESOURCE UPDATE¹

Key developments

• 56% increase in Indicated Mineral Resource to 2.1 million oz gold²

- Including a 49% increase in open pit heap leach contained gold to 392,000 oz
- And a 58% increase in open pit mill contained gold to 1.7 million oz some of which will be captured in the upcoming PFS
- 19% increase in Inferred Mineral Resource to 1.94 million of gold³
 - Including an additional 100,000 oz of open pit heap leach gold drilling in August to upgrade
- Reflects a 39% increased in grade of the underground Mineral Resource⁴
 - 3.05 g/t gold in a bulk minable long-hole mining scenario remains open, opportunity to "reblock"



¹See Revival Gold May 16th, 2022 press release for detailed results.

² Within 65.0 MM tonnes at 1.01 g/t Au. See page 5 for details and page 6 for key assumptions.
 ³ Within 46.2 MM tonnes at 1.31 g/t Au. See page 5 for details and page 6 for key assumptions.
 ⁴ See Revival Gold's May 16th, 2022 press release for further details.

2022 MINERAL RESOURCE*

Mineral Resource Category	Tonnes ('000)	Gold Grade (g/t Au)	Contained Gold Ounces ('000)		
Indicated (Heap Leach)⁵					
Beartrack – open pit	14,819	0.59	283		
Arnett – open pit	5,719	0.59	109		
Indicated (Mill)					
Beartrack – open pit	44,418	1.20	1,719		
Beartrack – underground	-	-	-		
Total Indicated	64,956	1.01	2,112		
Inferred (Heap Leach) ⁵					
Beartrack – open pit	1,713	0.61	33		
Arnett – open pit	3,450	0.59	66		
Inferred (Mill)					
Beartrack – open pit	37,835	1.26	1,530		
Beartrack - underground	3,197	3.05	313		
Total Inferred	46,196	1.31	1,942		

¹ Canadian Institute of Mining, Metallurgy and Petroleum ("CIM") Definition Standards for Mineral Resources and Mineral Reserves dated May 10, 2014 (CIM (2014) definitions) were used for Mineral Resource classification reported in this press release. Mineral Resources that are not Mineral Resources do not have demonstrated economic viability. It is reasonably expected that most Inferred Mineral Resources could be upgraded to Indicated Mineral Resources with continued exploration.

² Mineral Resources were tabulated for model blocks with positive net value that lie within an optimized conceptual pit. Table 2 summarizes the various economic parameters that were used to generate the Mineral Resource pits. The price, recovery and cost data translate to a marginal breakeven gold cut-off grade of approximately 0.48 g/t gold and 0.18 g/t cyanide soluble gold for mill and heap leach, respectively for the open pit at Beartrack, a breakeven gold cut-off grade of approximately 0.22 g/t gold for a standalone underground mill option at Beartrack, and approximately 0.24 g/t gold for a heap leach facility at Arnett. The cut-off grades include considerations of metal price, process plant recovery, mining, processing, general and administrative, sustaining capital, royalty, and closure costs.

- Rounding may result in apparent discrepancies between tonnes, grade, and contained metal content. The estimate of mineral resources may be materially affected by geology.
- 4 The effective date of the mineral resource estimate is May 12, 2022.

REVIVAL

⁵ Heap Leach material defined by cyanide soluble grade leach characteristics.

+56%

+19%

MINERAL RESOURCE PARAMETERS*

Reflects updated unit costs for today's inflationary environment

 Relatively insensitive to gold price assumption –
 1% reduction in Indicated Mineral Resource at US\$1600 gold*



Parameter	Units	Value
General Parameters		
Base Case Gold Price	US\$/ounce gold	\$1,800
Open Pit Mining Cost – Beartrack	US\$/tonne mined	\$1.89
Open Pit Mining Cost - Arnett	US\$/tonne mined	\$2.13
Underground Mining Cost	US\$/tonne mined	\$73.20
Closure Cost	US\$/tonne processed	\$0.68
Uncapped Royalty – Beartrack	% Net Smelter Return	1.0%
Pit Slope Angles	Degrees	37 - 45 ³
Heap Leach Parameters		
Leach Operation Throughput	Mineralized tonnes/day	12,000
Beartrack Heap Leach Recovery (crush to 1.5 inch)	% of cyanide soluble gold ¹	90%
Arnett Heap Leach Recovery (crush to 1.5 inch)	% of contained gold ²	75%
Beartrack Heap Leach Processing Cost – Oxide	US\$/tonne processed	\$5.60 ⁴
Beartrack Heap Leach Processing Cost – Transition/Sulphide	US\$/tonne processed	\$7.02 ⁴
Arnett Heap Leach Processing Cost – Oxide	US\$/tonne processed	\$6.52 ⁴
Heap Leach G & A Cost	US\$/tonne processed	\$1.17
Heap Leach Sustaining Process Costs	US\$/tonne processed	\$2.01
Mill Parameters		
Mill Throughput – Standalone Underground	Mineralized tonnes/day	2,500
Mill Throughput – Open Pit	Mineralized tonnes/day	12,000
Mill Recovery	% of contained gold ²	94%
Mill Processing Cost	US\$/tonne processed	\$21.60
Mill G & A Cost	US\$/tonne processed	\$1.59
Mill Sustaining Process Costs	US\$/tonne processed	\$1.63

¹ Gold grades based on cyanide soluble analysis methods.

² Gold grades based on fire assay methods.

* See Revival Gold May 16th, 2022 press release for detailed results.

3 45° for Rapakivi granite, quartz monzonite and Yellowjacket formation; 38° for glacial till; 37° for Tertiary rocks, dikes, faults, and backfill.

Includes incremental ore haul costs.

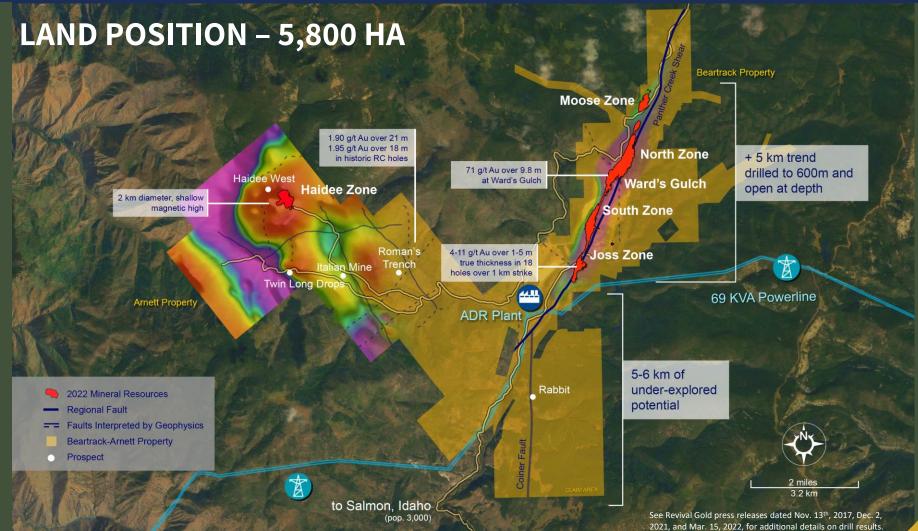
POSITIONED IN NORTH AMERICA

- 2nd largest gold-producing region in the world¹
- Idaho is ranked Top-10 in the world for investment in mining by the Fraser Institute²
- 27 M ounce state endowment of undeveloped gold³

Source: (1) World Gold Council ; (2) Fraser Institute 2020 Survey of Investment Attractiveness for exploration & mining; (3) DigiGeoData data for Idaho as at December 31, 2020.







1st PHASE PROJECT

Open Pit Heap Leach Restart

- Objective: **60-75 koz p.a.** for **7-10 years** from heap leach as well as economic portion of "mill" Mineral Resources
- Work programs in support of **PFS** underway – targeting to complete YE22
- **Brownfield site** low technical and permitting risk
- **Deposit open** with significant, as yet un-evaluated mill opportunity

TSX-V: RVG | OTCQX: RVLGF

REVIVAL



Beartrack Plant Site

INFRASTRUCTURE HEAD START

的目的

Low Cost Carbon Friendly Grid Power

old Production Facility


- -

NEXT STEPS

Work programs in support of heap leach PFS

- **Column Tests** investigating HL metallurgy characteristics to improve recovery/economics
- **Engineering** geotechnical and hydrological to improve Haidee pit configuration
- **Optimization Studies** improvements to reduce risk and optimize capital, mine life and production
- Baseline Environmental Data Collection and Planning – to prepare for return to production
- Exploration in-fill drilling at Haidee

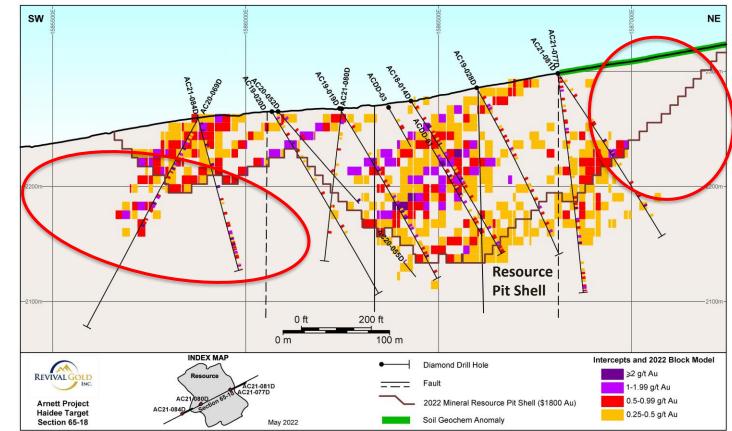




HAIDEE DEPOSIT

Opportunity to expand heap leach plans

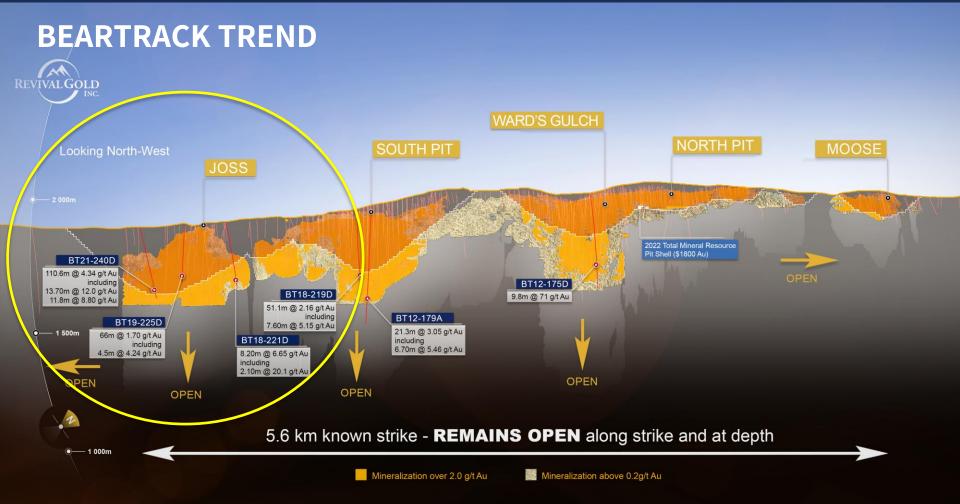
- Large soil anomaly up-dip
- Attractive opportunities outside resource pit outline



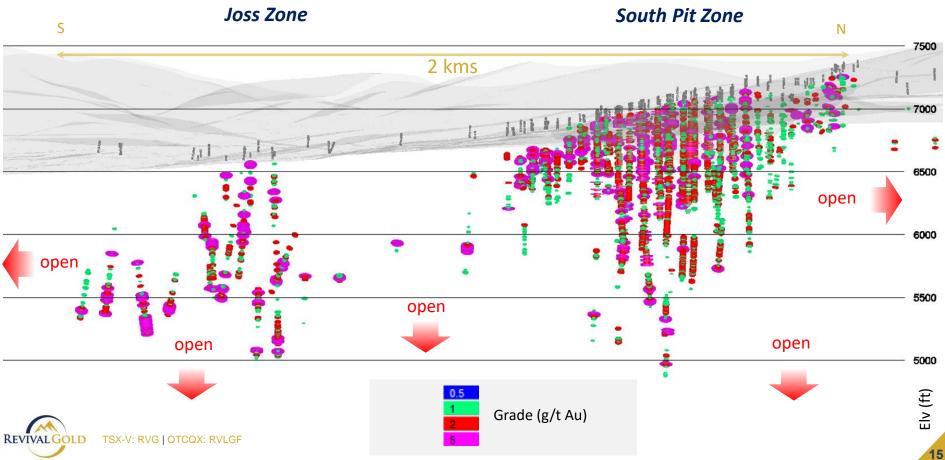


BEARTRACK PROPERTY





JOSS TO SOUTH PIT TREND



JOSS TARGET

High-grade intersections in 18 holes to-date¹

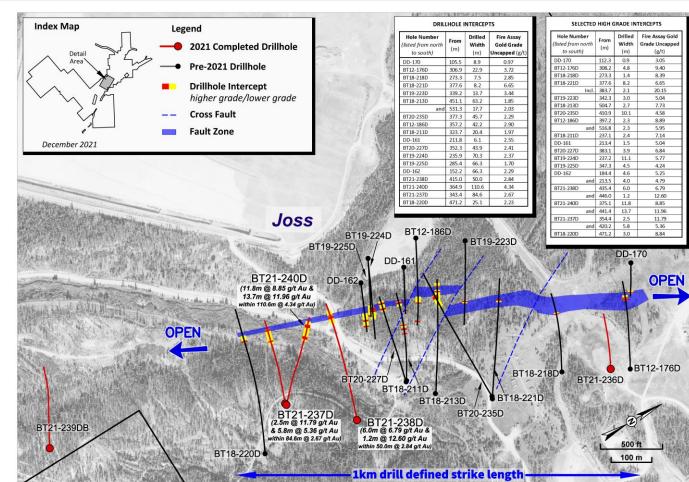
 1 km strike, 4-11 g/t Au,
 1-5 m true thickness with broad zone of surrounding mineralization

Average InterceptDrilled
Width (m)Grade
(g/t Au)Bulk Domain40.72.70HG Domain4.87.34

TSX-V: RVG | OTCQX: RVLGF

Arithmetic averages.

REVIVAL GOLD

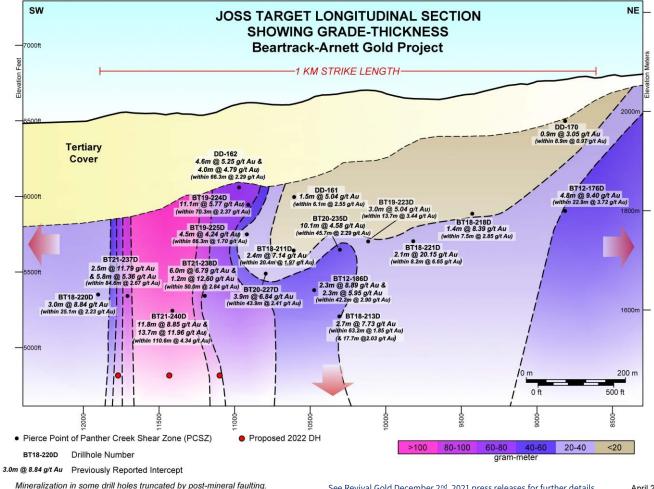


16

JOSS TARGET

Potential cornerstone to underground mine

- Drilled over **300 m** vertically
- **Open** at depth and along strike





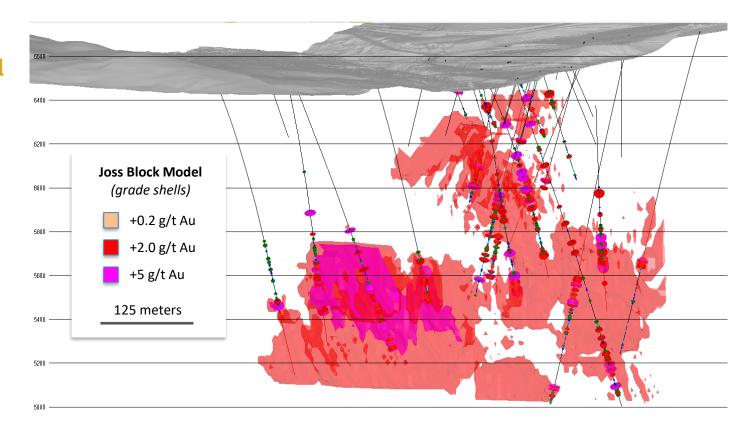
See Revival Gold December 2nd, 2021 press releases for further details.

April 2022

JOSS BLOCK MODEL¹

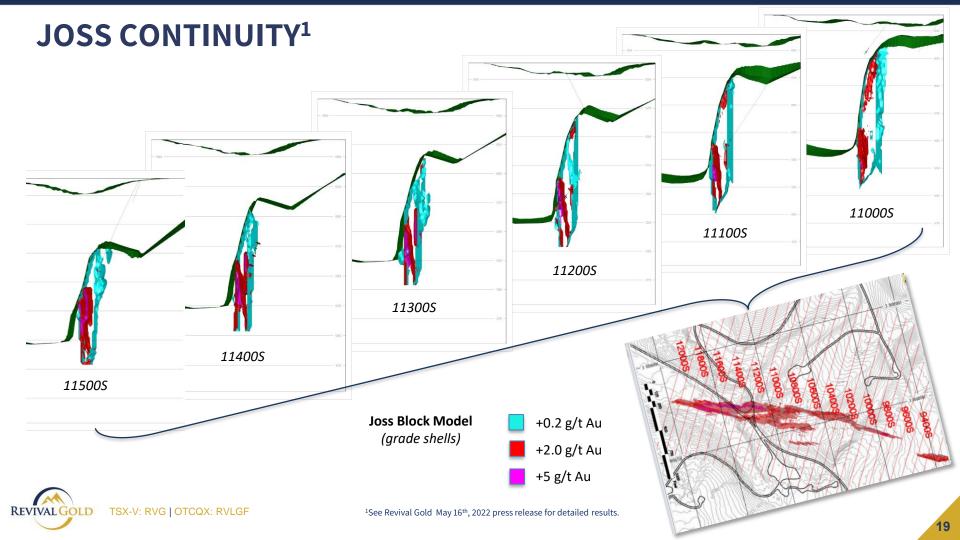
+5 g/t grade shell (in magenta) shows promise

- Limited only by available drill data
- Opportunity to re-block to optimize underground grades





TSX-V: RVG | OTCQX: RVLGF




ARNETT PROPERTY

Haidee Deposit

ARNETT MINERALIZATION





K-feldspar alteration



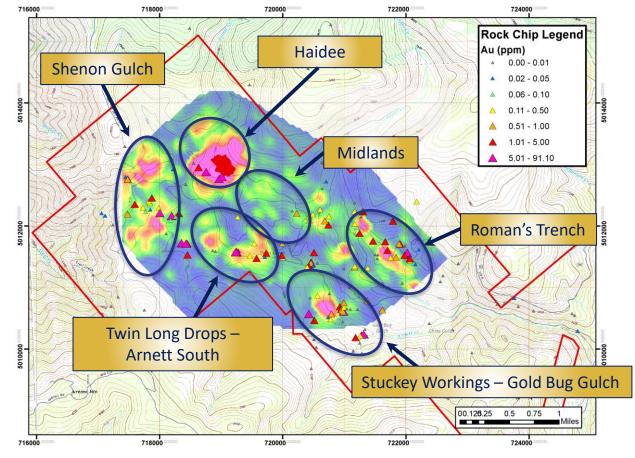
ARNETT DRILL TARGETS

Targets based on soil sampling, rock sampling and geophysics

- Six target areas of note
- Additional targets include the Italian mine area, and a geophysical anomaly west of Haidee
- RC drill testing expected to commence this summer

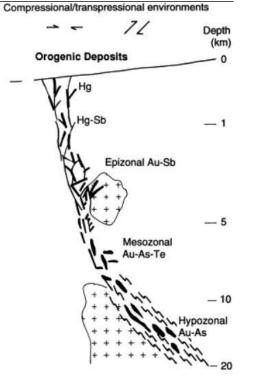
TSX-V: RVG | OTCQX: RVLGF

REVIVAL GOLD



OROGENIC GOLD DEPOSITS

Key Features:



OROGENIC STAGE

REVIVAL GOLD

(1) large, (2) significant <u>vertical</u> extent, (3) consistent mineralogy

Canadian Malartic (Canada)

UG – 5.5 MM oz Au at 4.7 g/t Au (historical)
 OP – 6.4 MM oz at 0.98 g/t Au

Natalka (Russia)

- Placer: 3.4 MM oz Au (historical)
- UG 2.9 MM oz Au (historical)
- OP 14 MM oz Au at 1.7 g/t Au (P&P)

Ikkari (Finland)

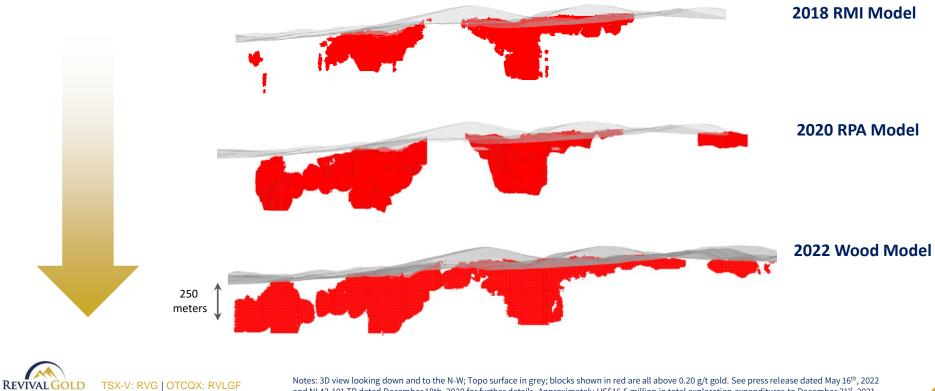
- OP 2.5 MM oz at 2.6 g/t Au
- UG 1.4 MM oz at 2.4 g/t Au
- Paracatu (Brazil)
 - OP 8.0 MM oz Au @ 0.4 g/t Au (P&P)

• Kittila (Finland)

- UG 4.1 MM oz at 4.16 g/t Au (P&P)
- Macraes (NZ))
 - OP 1.1 MM oz at 0.91 g/t Au (P&P)
 - UG 1.3 MM oz Au @ 1.04 g/t Au
- Beartrack (USA)
 - Target > 5 MM oz Au
- Olympiada (Russia)
 - OP 23 MM oz Au at 2.8 g/t (P&P)
- Fosterville (Aust.)
 - U/G 2.7 MM oz Au at 31 g/t Au (P&P)

EVOLUTION OF BEARTRACK BLOCK MODEL

Less than \$5/ounce discovery cost to-date



TSX-V: RVG | OTCQX: RVLGF

Notes: 3D view looking down and to the N-W; Topo surface in grey; blocks shown in red are all above 0.20 g/t gold. See press release dated May 16th, 2022 and NI 43-101 TR dated December 18th, 2020 for further details. Approximately US\$16.5 million in total exploration expenditures to December 31st, 2021.

ESG SNAPSHOT

Revival Gold

- Committed to the safety and protection of our people, the communities and the environment within which we work
- Experienced management team
- Strong governance

Beartrack-Arnett Project

- History of responsible operation as Idaho's largest gold producer¹
- Award winning reclamation¹

TSX-V: RVG | OTCQX: RVLGF

REVIVAL

Local support for responsible mining²

Metrics

- Zero LTI 2021
 Built/operated numerous mines
- Independent Chair & Board, fully disclosed policies
- State & BLM Awards
- Approx. 70%
 renewable power
- Successfully completed 4 drill permit processes





LEADERSHIP



Hugh Agro President & CFO B.Sc. (Mining Engineering), MBA, P.Eng.

Mining engineer and executive. Former EVP, Kinross Gold



Lisa Ross VP and CFO B.Comm., CPA, CA

Accounting and finance professional. Former Director, Finance at Kirkland Lake Gold.



John Meyer VP Engineering & Development B.Sc. (Civil Eng.), B.Sc. (Geophysics), P.Eng.

Mining executive and engineer. Former VP, Development at Perpetua Resources.



Steve Priesmeyer VP Exploration B.Sc. (Geology), M.Sc. (Geology). C.P.G.

Geologist with experience in projects from grassroots through feasibility. QP for NI 43-101 TRs



Wavne Hubert Non-Exec Chairman B.Sc. (Chemical Engineering), MBA

Former CEO of Andean Resources, Former senior executive with Meridian Gold Inc.



Pete Blakelev General Manager B.Sc. (Geological Engineering)

Geological engineer, former Site Manager. Meridian Beartrack and Chief Engineer, Andean Resources.



Debra Struhsacker Sr. Permitting & Government **Relations Advisor** B.A. (Geology & French), M.Sc. (Geology), C.P.G.

Hardrock mining policy expert.

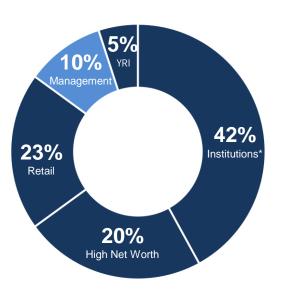


Permitting & NEPA Specialist B.Sc. (Geology), M.Sc.

Specialist in permitting and environmental document preparation with extensive experience in the Western US.



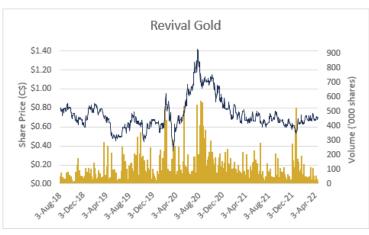
TSXV: RVG OTCQX: RVLGF



*Institutional Investors include Donald Smith, Gold2000/Konwave, Aegis Financial, US Global, Adrian Day Asset Mgmt

REVIVALGOLD TSX-V: RVG | OTCQX: RVLGF

Basic Shares	86.9 M
Fully-Diluted Shares	101.5 M
Share Price (May 13 th /22)	\$0.52
52 Week High/Low Approx. Avg. Daily Vol.	C\$0.83/0.49 +/-70,000
Basic Market Cap	C\$45 M
Cash (Est. at Mar. 31/22)	C\$9 M



Source: Bloomberg and Yahoo Finance; approximate volume CDN & US

Street Research

Average Target Price Supports Significant Re-Rate

ECHELON WEALTH PARTNERS INC.

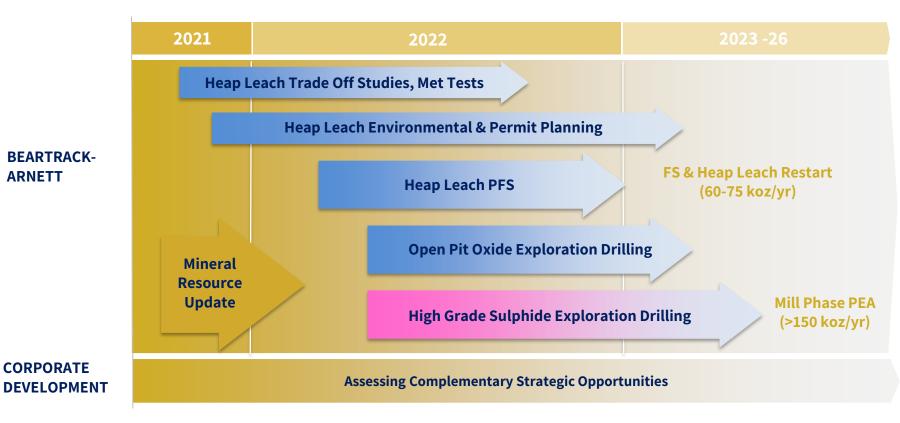








TIMELINE





REVIVAL GOLD INC.

STRONG FOUNDATION...

- Beartrack mine was the largest past producer in Idaho
- Significant "head start" with existing infrastructure
- Impressive new Mineral Resource May 2022

ADVANCING TOWARD PRODUCTION...

- Est. C\$9 million cash¹
- Drilling to resume shortly Joss and Haidee
- Work programs in progress for PFS at YE22

CATALYTIC OPPORTUNITY...

- Ongoing exploration, highgrade targets
- At an inflection point for potential mill phase
- Attractive valuation at US\$7/oz Au²



REVIVAL GOLD INC.

145 King St. W., Suite 2870 Toronto, Ontario M5H 1J8

HUGH AGRO | President & CEO MELISA ARMAND | Investor Relations

info@revival-gold.com 416-366-4100

TSX-V: RVG OTCQX: RVLGF



APPENDIX



BOARD



Wayne Hubert Non-Exec Chairman B.Sc. (Chemical Engineering), MBA

Former CEO of Andean Resources. Former senior executive with Meridian Gold Inc.



Hugh Agro President & CEO B.Sc. (Mining Engineering), MBA, P.Eng.

Mining engineer and executive. Former EVP, Kinross Gold.



Don Birak Director B.Sc., M.Sc. (Geology)

Former SVP, Coeur Mining and VPX AngloGold NA. IMA Board. Fellow of AusIMM, SME Regis. Mem.



Rob Chausse Director B.Comm., CA

CFO, New Gold Inc. and former CFO, Richmont Mines Inc. Senior mining executive.



Maura Lendon Director B.A., LL.B, LL.M., MBA, ICD.D

Mining executive and general counsel. Previously with HudBay Minerals and Primero Mining.



Mike Mansfield Director CPA, CA, CFA

Extensive public markets expertise with venture companies.



Tim Warman Director B.Sc., M.Sc. (Geology), P.Geo.

Mining executive and geologist. Former CEO, Fiore Gold Ltd. and VP, Aurelian Resources.



PROPERTY AGREEMENTS

<u>Beartrack:</u> Key terms with subsidiary of Yamana Gold announced September 7, 2017 (as amended May 8, 2019 and May 20, 2020)

- 1 MM shares and US\$250,000 paid on announcement; further 3 MM shares to be paid over four years (all have now been issued)
- US\$10.0 MM in exploration over five years to September 29, 2022, of which approximately US\$10.9 MM had been expended by December 31st, 2021)
- Funding site operating and maintenance costs in year five of the Agreement (estimated to be approx. US\$850,000)
- Assume bonding surety (current bond face value is US\$10.2 MM) and site operating and maintenance costs (approx. US\$500k to US\$750k p.a.) on close of acquisition ("Close") expected September 2022
- Payment of the greater of US\$6/oz of resource or US\$15/oz in reserve three years after Close (2025) with 1.50% NSR, 0.50% capped at US\$2 MM

<u>Arnett:</u> Terms announced June 30, 2017 (as amended April 9, 2020). Additional properties acquired and announced on July 24, 2018

- As at May 31st, 2021, remaining property acquisition payments for a 100% interest in all Arnett properties total US\$750,000 (being US\$250,000 in June 2022 and an optional US\$500,000 in June 2022)
- Various NSRs apply ranging from 1% to 2% with buy-back rights for all totalling US\$6MM

REVIVAL

FAVOURABLE METALLURGY¹

Oxide/Heap Leach Material

- Beartrack previously operated as a heap leach mine
 - Processed at 13,600 tpd of heap leach material with a 2-stage crush to minus 2-inch size
 - Recovery averaged 88% of cyanide soluble gold (approximately 70% of contained gold).
- Arnett has been the subject of past test work including bottle-roll and column leach testing by Kappes Cassidy and Meridian in the 1990's² with indicated gold recoveries of 73-93%

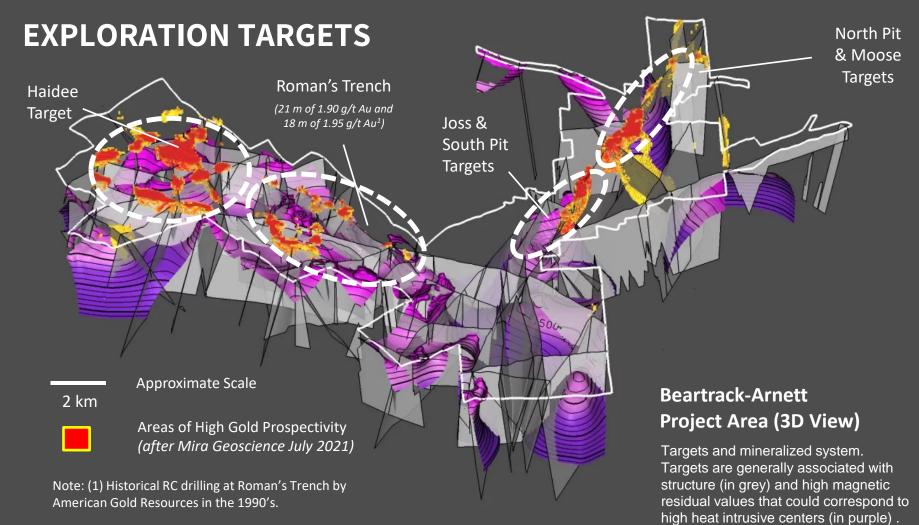
Heap Leach Phase PEA Material Processed	Material Processed (Tonnes M)	Heap Leach Gold Recovery
Oxide	19	87%
Transition	5	55%
Sulfide	6	28%
Heap Leach PEA Total/Average	30	60%





Sulphide/Mill Material

- **Test work on sulphide material in 2019** by SGS under RPA's direction with input from John O.
- Marsden LLC achieved overall gold recoveries of 94-95%. Recoveries appear independent of grind size from P_{80} 107 µm to P_{80} 147 µm. Mass pull was 12-13%
- RPA recommended a flotation & POX flow-sheet and 94% recovery for Beartrack sulphides



JOSS ZONE – BT21-240D

 Photo depicts 18.9 g/t Au over 5.3 m within 4.34 g/t Au over 110.6 m¹

1.5 m @ 12.0 g/t Au

- 2) 1.2 m @ 28.9 g/t Au
- 3 1.1 m @ 12.8 g/t Au
- 4) 1.5 m @ 22.3 g/t Au

¹See Revival Gold December 2nd, 2021 press release for detailed results.





PCSZ with high grade quartz-arsenopyrite-pyrite veinlets hosted in within brecciated Yellowjacket metasedimentary rock.



REVIVAL GOLD INC.

145 King St. W., Suite 2870 Toronto, Ontario M5H 1J8

HUGH AGRO | President & CEO MELISA ARMAND | Investor Relations

info@revival-gold.com 416-366-4100

TSX-V: RVG OTCQX: RVLGF

